# **Belarusian Economy: Review**

**Area** – 207 600 sq km. (ranks 13 among European countries).

Population – 9,467 mn.

Capital City - Minsk (population 1.9 mn).

(ranks 16 among European countries).

Labour resources - 6,033 mn.

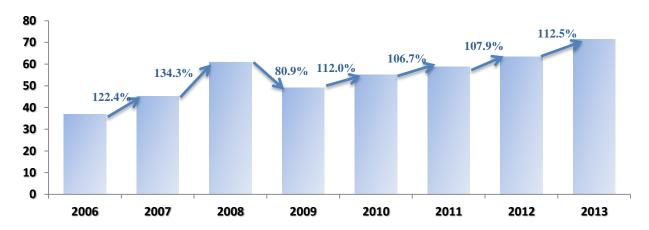
(63,7 % of the total amount).

Employment - 4,518 mn.

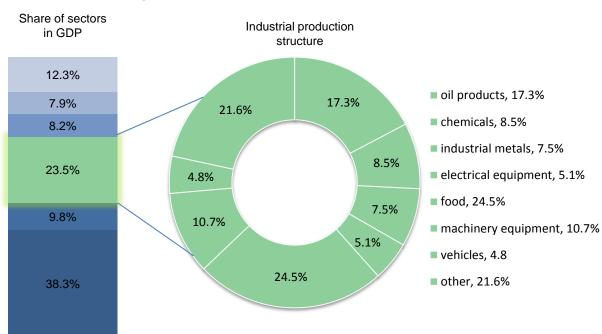
Number of students – 446 ths (471 per 10,000 people).



## GDP Dynamics, bn \$

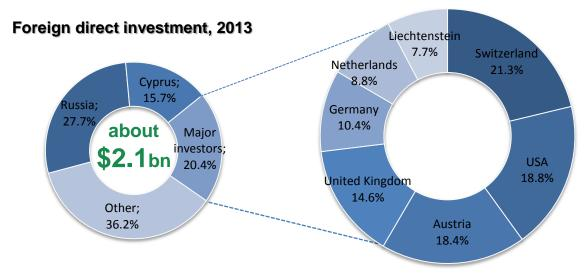


### Economic structure, 2013



## **Belarusian Economy: Review**

#### Foreign trade, 2013 Position in the world market **Export Import** Italy 2.6% United Kingdom 2.7% The world's largest Poland 3.7% Lithuania 2.9% Germany 4.7% Ukraine 4.8% producer of potash with 15% market share China 6.6% Netherlands 9% Germany 7.1% The **2**<sup>nd</sup> largest producer Ukraine 11.3% of tractors with 8% market share \$46 Russia 53.2% The world's largest bn producer of mining dump bn Russia 45.2% trucks with 30% market share The 5th largest exporter of dry milk with 10% market Other 22% share Other 13.3%



Source: National Statistical Committee of the Republic of Belarus

#### **Global Companies located in Belarus**



Microsoft<sup>\*</sup>



























